
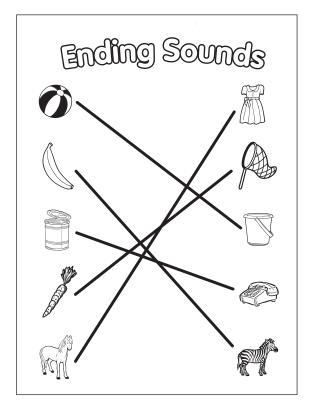

Reading Readiness Sound Match-Ups

Give students a copy of each page and have them draw lines to connect the pictures with their corresponding beginning sounds, ending sounds, or rhyming sounds.

Answer Key:








©Lakeshore www.lakeshorelearning.com


BEIMMING Sounds

Directions: Draw a line to match the pictures with the same beginning sound.



Ending Sounds

Directions: Draw a line to match the pictures with the same ending sound.



Directions: Draw a line to match the pictures with the same rhyming sound.

